# Concept Back To Wall Pan With Aquablade Technology

ILLUST	RATED
E0509	Concept back to wall wc pan with horizontal outlet and Aquablade technology
S3643	Conceala 2 cistern 4.5/3 or 4/2.6 litre dual flush valve side supply and internal overflow, alternative height plastic flushbends, no flushplate
E7726	Concept, slim seat and cover, slow close
E4437	Contemporary flush plate dual flush, Ideal Standard logo for Conceala 2 cisterns

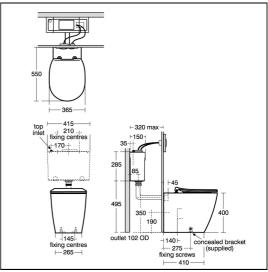
### **OPTIONS**


S3624	Conceala 2 cistern 6/4 litre dual flush valve top inlet and internal overflow, alternative height plastic flushbends			
S3640	Conceala 2 cistern 4.5 litre single flush valve side supply and internal overflow, alternative height plastic flushbend			
S4270	Conceala 2 cistern 4.5 litre single flush valve delay fill bottom supply and internal overflow, alternative height plastic flushbends			
S3599	Sensorflow 21 WC flushing device, panel mounted sensor complete with concealed valve and 4 or 4.5 litre duct cistern			
S3604	Sensorflow 21 WC flushing device, panel mounted sensor complete with concealed valve and 4 or 4.5 litre delay fill duct cistern			
S3636	Conceala 2 cistern delay fill 4.5/3 or 4/2.6 litre dual flush valve bottom supply and internal overflow, alternative height plastic flushbends, no flushplate			
E7725	Concept, slim seat and cover			
E7917	Concept, seat and cover, slow close			
E7918	Concept, seat and cover			
E4465	Karisma flush plate dual flush, branded for Conceala 2 cisterns, chrome			
E3222	Panekta outlet Connector, finned pattern to convert horizontal outlet WCs to P trap			
S4300	Panekta outlet Connector, finned pattern to convert horizontal outlet WCs to S or turned P trap			

## ILLUSTRATED PRODUCT DETAILS

_			
Weights		Finishes	
E0509	26.30 KG	<b>E0509</b> White (01)	
S3643	2.70 KG		
E7726	2.10 KG	S3643 Neutral / No Finis	h
E4437	0.46 KG	(67)	
Materia	ls	<b>E7726</b> White (01)	
E0509	Vitreous China		
S3643	Plastic	E4437 Chrome (AA)	
E7726	Plastic		
E4437	Chrome Plated Plastic	Capacity	
		<b>\$3643</b> 4 litres	
		Designer	









Robin Levien, RDI

# Concept Back To Wall Pan With Aquablade Technology

### **FINISH OPTIONS**

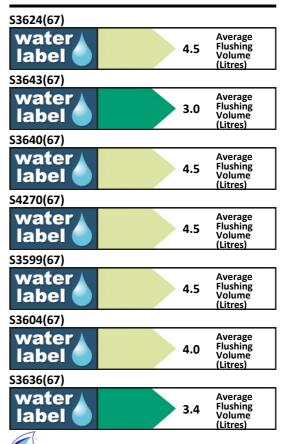


#### **Standards**

Vitreous china to BS 3402. WC pan to BS EN 997 & BS EN 33

WC pan screwed to floor using concealed brackets (supplied). Joint to wall sealed with waterproof sealant (not supplied). Can be used with Concept furniture WC units.







### **FEATURES**



